

THE NPC HISTORIAN REPORTS FOR THE NASHVILLE PROTOGRAPHY CLUB

NOVEMBER'S SPEAKER Larry McCormack

or over 30 years Larry has covered the everyday lives and comings and goings of his friends, neighbors, students, church members, country music stars, politicians, and other movers and shakers in the Middle Tennessee community for local newspapers in the area.

As a photojournalist with The Tennessean, Larry attempts to translate for his viewers the surroundings of the "big city" that still has a small town feel.

"I've always felt privileged to witness events for the community and report back on what I saw. It's an awesome responsibility that I take seriously." McCormack said.

Numerous national, regional, and state awards validate his ability to tell the story of everyday people in the joys and struggles of life. Larry was also on a team nominated for a Pulitzer for the Tennessean's coverage of the 2010 flood that devastated Nashville.

"Everything is local. 'How does it affect me?' I'm here to give them the who, what, where, when, why. But I just do it visually," McCormack said.

Tennessean.com









hotographyclub

ELECTED OFFICERS

Dennis Gowan, President Steve Mabry, President-Elect Tom Giese, Secretary Virginia Gregory-Kocaj, Treasurer Beth Brown, Assistant Treasurer

BOARD MEMBERS

Dana Barrett, Tony Beesley & Charles Rader

VOLUNTEER OFFICERS AND COMMITTEES

CHARITY EVENT LEADER Iamie Bruner

EXHIBIT COORDINATOR Wayne Wilkerson

HOSPITALITY COMMITTEE Adriane Mealor

> MEMBERSHIP Virginia Gregory-Kocaj

> > NEWSLETTER Tom Ventress

Website Committee Shelly Rosenberg (Webmaster), Tom Oakley (Club Pbase Gallery Editor)

FOCUS GROUPS

ADVENTURE Brent Wright, Bob and Jeanette Ellis

BASICS Bill Kotas, Joe Fizer, Jim Bruner, Roger Pruitt & Rod Shean

> DIGITAL Steve Choatie

NATURE Lisa Powers

OCTOBER 2015 PHOTO OF THE MONTH THEME: SELF-PORTRAIT



▲ FIRST PLACE: Tom Ventress

"A camera is a tool for learning how to see without a camera."

—DOROTHEA LANGE





▲ SECOND PLACE: Bob Ellis

RULES

- 1 You must be a member with dues paid up to date.
- 2 Photograph must pertain to the Monthly Theme (i.e. November's theme is Leading Lines).
- 3 Image size limits: Minimum 4"x 6" to Maximum 12" (long side).
- 4 Place ONE photo in the Folder at the table along the wall.
- 5 Photograph needs to be taken within the three months prior to the contest month.
- 6 You must be present to win.

UPCOMING THEMES

NOVEMBER: Leading Lines

JANUARY: Jobs

FEBRUARY: Fences

MARCH: Movie Theater Marquees

APRIL: Arches

MAY: Pictures in Pictures

JUNE: Red Barns JULY: Shadows

AUGUST: Stairs



Nashville Photography Club Calendar of Events

ADVENTURE GROUP-

SEWANEE HIKING AND ARCHITECTURE SHOOT

Saturday, November 7 • University of the South, Sewanee, Tennessee Meet at Sam's Club, 125 John Rice Blvd, Murfreesboro at 6:30am. Waterfalls, hiking, vistas, and architecture are the focal points of this adventure about 90 minutes from Nashville.

CLUB MEETING

Tuesday, November 17, 6:45pm • Dury's—701 Ewing Avenue, Nashville SPEAKER: Larry McCormick • McCormick • The Tennessean Photojournalist PHOTO OF THE MONTH THEME: Leading Lines

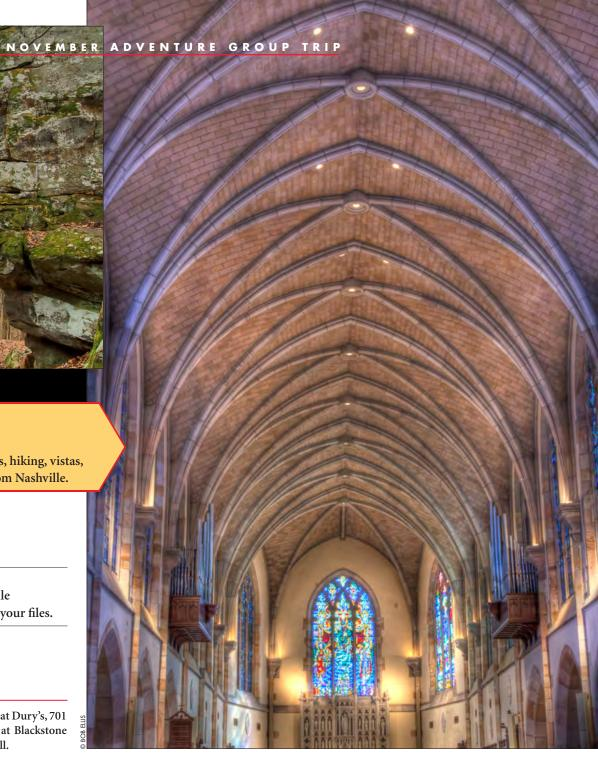
CLUB HOLIDAY/CHRISTMAS PARTY

Saturday, December 5 • 4:30pm, Nana's Diner, 7301 Nolensville Rd, Nolensville Participate in the member slideshow—see page 6 for details about preparing your files.

CLUB MEETING

Tuesday, January 19, 6:45pm • Dury's—701 Ewing Avenue, Nashville SPEAKER: Jennifer King • JenniferKingPhoto.com • Nature/Landscapes PHOTO OF THE MONTH THEME: Jobs

NPC meets at 6:45pm on the third Tuesday of each month January through November at Dury's, 701 Ewing Avenue, Nashville. After the meeting, many club members gather informally at Blackstone Brewery, located at 1918 West End Avenue, Nashville. Please join us—this is open to all.



A Member Slide Show will be held at the Holiday/Christmas Party so start choosing which of your photos you'd like to share with your fellow club members, or shoot with the Slide Show in mind. As you prepare your images keep the following in mind:

A Maximum of 12 images plus an intro shot of yourself to start your work. You don't have to send 12 if you don't want to, but please don't send more than 12. If you don't want an intro shot you don't have to send one, but it's nice to associate whose images you are viewing on the screen during the show with a member instead of just a name.

B Size the images to 850 pixels on the longest side, 75 pixels per inch. Save to JPEG format at 80-100% quality.

C All images are due to Brent Wright by Friday, November 20th to be included in the Christmas slide show. The sooner he gets your images the better in terms of putting the slide show together.

D Brent prefers you use WeTransfer.com to send your images, but if that doesn't work for you can attach them to e-mail and send the to Brent at bwrightback@comcast.net. Once you've uploaded the file to WeTransfer.com, please send Brent an e-mail at bwrightback@comcast.net to let him know you are transferring images to him for the Christmas slide show and he will send you an acknowledgement once he picks them up. If you don't hear from him in a reasonable amount of time (a couple of days, not a couple of hours) please check in to see what happened to your images.

E If you don't know how to use WeTransfer.com, refer to these instructions on the NPC website for information about how to use WeTransfer.com.

Thank you for your participation in the member slide show.



Want to see what kind of work goes into turning a masterful photograph into an iconic print? Pablo Inirio, the master darkroom printer who works at Magnum Photos' New York headquarters, has personally worked on some of the cooperative's best-known images. A number of his marked-up darkroom prints have appeared online, revealing the enormous amount of attention Inirio gives photos in the darkroom.


Sarah Coleman of *The Literate Lens* writes that Inirio's tiny darkroom has many of these squiggle- and number-filled prints just casually lying around. Not just any ol' prints, mind you, but some of history's most well-known images.

The comparison images above show photographer Dennis Stock's iconic portrait of James Dean in Times Square. The test print on the left shows all the work Inirio put into making the final photo look the way it does. The lines and circles you see reveal Inirio's strategies for dodging and burning the image under the enlarger, with numbers scattered throughout the image to note different exposure times.

Coleman wonders whether the magic of seeing this process will carry over at all into our new digital age:

Over the last fifteen years, almost every photographer I've interviewed has waxed poetic about that "magical" experience of seeing an image develop in chemicals for the first time. You have to wonder whether today's young photographers will rhapsodize as much about the first time they colorcalibrated their monitors.

Here's a similar comparison photo of a portrait of Muhammad Ali, captured by Thomas Hoepker in 1966:



A portrait of photographer Henri Cartier-Bresson, captured by Bob Henriques during Martin Luther King's march on Washington:



HITTING THE LINKS

RESOURCES FROM AROUND THE INTERNET

No Dodging the Burn-in Questions How Iconic Prints were Edited in the Darkroom

"Want to see what kind of work goes into turning a masterful photograph into an iconic print? Pablo Inirio, the master darkroom printer who works at Magnum Photos' New York headquarters, has personally worked on some of the cooperative's best-known images. A number of his marked-up darkroom prints have appeared online, revealing the enormous amount of attention Inirio gives photos in the darkroom.

Sarah Coleman of *The Literate Lens* writes that Inirio's tiny darkroom has many of these squiggle- and number-filled prints just casually lying around. Not just any ol' prints, mind you, but some of history's most well-known images."

-Michael Zhang on PetaPixel

Be sure to read Sarah Coleman's original 2012 piece, Magnum and the Dying Art of Darkroom Printing, on The Literate Lens site.





Outing was a weekend trip, October 16-18, to Cave-In-Rock and Garden of the Gods in Southern Illinois, Cave-In-Rock is a village of 350 people that sits on the Ohio River with Garden of the Gods, an area of unique rock formations, nearby. This adventure provided a wide range of photo opportunities including landscapes, night time celestial photography, light painting, steel wool fire orbs, unique textures, fun candids, sunrises on the river, macro, and more. In addition to the photography, the camaraderie and socializing with fellow club members made this a stellar Adventure Group weekend outing.


-Brent Wright

MORE PHOTOS ON PAGES 8-10

An - Market Later Street

THE ADVENTURE GROUP OCTOBER 16-18, 2015


CAVE-IN-ROCK, ILLINOIS & GARDEN OF THE GODS RECREATION AREA























ALFRED STIEGLITZ—GEORGIA O'KEEFFE, HANDS (1918)